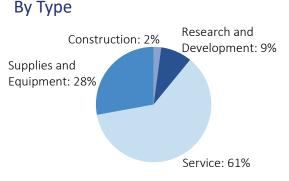
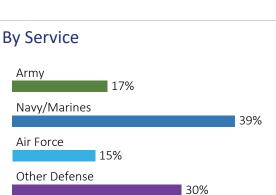
## **VIRGINIA**

\$62.7 B SPENT IN STATE #1 10.2% OF STATE GDP 11.2% OF TOTAL U.S. DEFENSE SPENDING \$7,259 PER RESIDENT

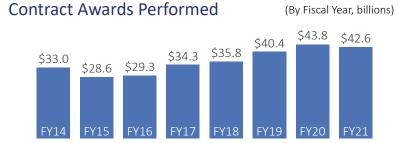
#1 \$42.6 B CONTRACT SPENDING 251,230 NUMBER OF PERSONNEL #1 \$20.1 B PERSONNEL SPENDING

#### DEFENSE CONTRACTS



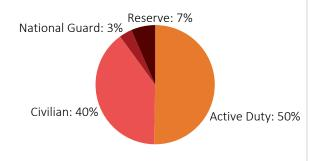




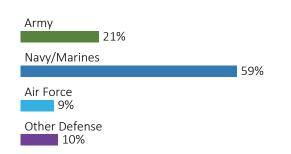


## L DEFENSE PERSONNEL

#### Allocations, By Type



### Allocations, By Service



\$20.1 BILLION TOTAL PAYROLL **251,230** TOTAL PERSONNEL

#### **Top Defense Personnel Locations**

County	Active Duty	Civilian	National Guard	Reserve	Total
Norfolk City	49,686	17,140	303	1,078	68,207
Virginia Beach City	21,529	3,884	799	4,694	30,906
Fairfax	6,643	12,430	694	2,909	22,676
Arlington	2,712	16,264	73	116	19,165
Portsmouth City	3,775	13,657	161	17	17,610
Prince William	7,919	4,498	286	823	13,526
Prince George	7,456	3,494	0	462	11,412
Newport News City	6,441	3,746	75	1,081	11,343
York	8,045	678	1,055	952	10,730
Accomack	6,908	106	98	765	7,877

# **VIRGINIA**

#### FISCAL YEAR 2021

